

# THE BMW 2 SERIES ACTIVE TOURER AND THE BMW 2 SERIES GRAN TOURER.



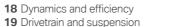
# DIGITAL DISCOVERY: THE NEW BMW BROCHURES APP.



More information, more sheer driving pleasure: The new BMW brochures app offers a digital and interactive BMW experience like never before. Download the BMW brochures app for your smartphone or tablet now and rediscover your BMW.

# INNOVATION AND TECHNOLOGY.







20 Driver assistance21 Safety



**22** Connectivity and infotainment **23** Comfort and functionality

# **EQUIPMENT.**



24 Models and lines



30 BMW iPerformance



32 Equipment highlights.



36 Exterior colour world



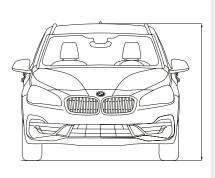
38 Interior colour world




40 Wheels and tyres



41 Original BMW Accessories



42 Technical data




# FOR EVERYONE TO HAVE FUN.

FOR THE WE IN YOU.



# LOVE AT THE FIRST METRE.

DYNAMIC EXTERIOR DESIGN III 18" LIGHT ALLOY WHEELS¹ II ENLARGED TAILPIPES II STEPTRONIC DOUBLE CLUTCH TRANSMISSION¹ II BMW xDRIVE









# **BODYGUARD** INCLUDED.

NUMEROUS BMW CONNECTED DRIVE SERVICES<sup>1,2</sup> FOR SAFETY AND COMFORT, E.G. TIME-TO-LEAVE NOTIFICATION<sup>3</sup> || BMW CONCIERGE SERVICE<sup>1,3</sup> II BMW HEAD-UP DISPLAY<sup>1,4</sup>

<sup>&</sup>lt;sup>1</sup> Available as optional equipment.
<sup>2</sup> For further information on BMW ConnectedDrive, particularly regarding the duration of services and associated costs, please visit www.bmw-ConnectedDrive.com.
<sup>3</sup> Requires BMW ConnectedDrive Services.
<sup>4</sup> The information in the BMW Head-Up Display is not fully visible when viewed through polarised sunglasses. Content shown will depend on the equipment options chosen. Further optional equipment is required to display specific items.

Some ConnectedDrive Services may differ between countries. Please consult your local BMW partner for more information.



# FULL CHARGE FORWARD.

BMW 225xe iPERFORMANCE ACTIVE TOURER WITH INTERNAL COMBUSTION ENGINE AND ELECTRIC MOTOR II INTELLIGENT ENERGY MANAGEMENT FOR EXTRAORDINARILY HIGH EFFICIENCY AND DYNAMICS II 125 KM/H PURELY ELECTRIC TOP SPEED








# HAS EVERYTHING. JUST NOT A BUZZ KILL.

BMW TWIN POWER TURBO ENGINES II M SPORTS PACKAGE<sup>1</sup> II ADAPTIVE LED HEADLIGHT IN HEXAGONAL DESIGN<sup>1</sup> II WI-FI HOTSPOT<sup>1,2</sup> AND TELEPHONE WITH WIRELESS CHARGING<sup>1,3</sup>

Available as optional equipment.
 The WiFi hotspot fulfils all in-vehicle requirements for use of the internet with the maximum LTE standard. Usage is subject to cost.
 Supports inductive charging for Ql-compatible mobile phones. Special charging cases are available from Original BMW Accessories for selected smartphones that do not support the Ql standard for inductive charging.




# HAPPINESS INCREASES WHEN YOU SHARE IT.

OPTIONAL THIRD ROW OF SEATS OR A MAXIMUM OF 1905 LITRES LUGGAGE COMPARTMENT VOLUME<sup>1</sup> II IMPROVED SEATING COMFORT WITH BASIC SEATS II GENEROUS SPACIOUSNESS II PANORAMA GLASS ROOF<sup>2</sup>

# **FOR A LIFE** WITH A DRIVE.

SPORTY DESIGN OCCUPIES SPACE. THE BMW 2 SERIES ACTIVE TOURER AND THE BMW 2 SERIES GRAN TOURER SHOW SIZE AND AT THE SAME TIME ESPECIALLY LOOK VERY GOOD. THEY OFFER LOTS OF SPACE FOR YOUR ACTIVE LIFESTYLE, WITHOUT NEEDING TO SUBSTITUTE ANYTHING ELSE FOR IT: NEITHER IN THE BMW TYPICAL DRIVING DYNAMICS OR IN THE SPORTY AND EXPRESSIVE DESIGN.



Available as optional equipment.
 Only available for BMW 2 Series Gran Tourer.

#### Innovation and Technology 18 I 19

# DRIVETRAIN AND SUSPENSION.



## THE ENGINE HIGHLIGHTS OF THE BMW 2 SERIES ACTIVE TOURER AND THE BMW 2 SERIES GRAN TOURER

#### **BMW 218i Active Tourer**

BMW TwinPower Turbo 3-cylinder petrol engine with 103 kW (140 hp) and 220 Nm torque Acceleration 0–100 km/h: 9.3 s Top speed: 205 km/h Combined fuel consumption: 5.8 l/100km Combined CO<sub>2</sub> emissions: 132 g/km

#### BMW 220d xDrive Active Tourer

BMW TwinPower Turbo 4-cylinder diesel engine with 140 kW (190 hp) and 400 Nm torque Acceleration 0–100 km/h: [7.8] s Top speed: [218] km/h Combined fuel consumption: [4.8–4.9] I/100 km Combined CO<sub>2</sub> emissions: [128–129] g/km

# MORE POWER FROM LESS FUEL.

More power from three to 12 cylinders. Consume less, experience more - the **BMW TwinPower Turbo engines** offer the greatest possible dynamic performance with the highest efficiency thanks to the latest injection systems, variable output control and sophisticated turbocharger technology. Whether diesel or petrol, and no matter how many cylinders, the engines from the BMW EfficientDynamics engine family allow markedly more agile power delivery and outstanding responsiveness even at low rpm, while being fuel-efficient and low in emissions.

# MORE DRIVING PLEASURE, LESS EMISSIONS.

Approximately 33% less CO<sub>2</sub> emissions since 2000: **BMW EfficientDynamics** is a technology package that includes not only the drive, but rather the whole vehicle concept and intelligent energy management. Provided as standard in every BMW, a variety of innovative technologies contribute to continuously improving efficiency. Via engine efficiency measures, electrification, lightweight construction methods and optimised aerodynamics, BMW has managed to reduce the CO<sub>2</sub> emissions of its fleet by 33%.

#### MORE SPEED, LESS WEIGHT.

Lower weight with intelligent lightweight construction. Special consideration for every last detail – intelligent lightweight construction means that the optimal material is found and implemented for each part of the vehicle. With extremely light high-tech materials such as aluminium and carbon fibre, **BMW EfficientLightweight** is pursuing the goal of minimising vehicle weight. That leads to even more dynamic performance, increased stability and heightened vehicle safety and comfort.



# AUTOMATIC START/STOP FUNCTION

The Automatic Start/Stop function¹ switches off the engine when the vehicle comes to a temporary standstill (e.g. at traffic lights or in a traffic jam), which can reduce overall fuel consumption. When the driver presses down on the clutch (manual transmission) or takes their foot off the brake (Steptronic transmission), the engine automatically starts up again in a fraction of a second.

#### DRIVING EXPERIENCE CONTROL INCL. ECO PRO MODE

The Driving Experience Control lets the driver choose between the standard COMFORT mode, ECO PRO Mode which is geared towards efficiency, and SPORT mode which enables even more dynamic driving. ECO PRO mode adjusts the characteristics of the accelerator, Steptronic transmission, if present, and the heating/air conditioning settings to make the drive as fuelefficient as possible.

#### **OPTIMUM SHIFT INDICATOR**

The Optimum Shift Indicator¹ shows the most efficient gear for a given driving situation. In all BMW models, the display informs the driver of the current gear and gives shifting recommendations. This noticeably lowers fuel consumption through perfectly timed gearshifts, particular in urban environments and over long distances.

# IN THE BMW 2 SERIES ACTIVE TOURER AND GRAN TOURER.

The intelligent **BMW xDrive all-wheel drive system** smoothly and variably distributes drive power to the front and rear wheels for maximum traction, driving dynamics and safety in every driving situation. For even better agility, the electronically controlled power distribution for instance counterbalances oversteer or understeer on bends

The **Performance Control** intervenes through engine control and controlled braking when turning, so that more power is distributed to the outer wheels and less to the inner wheels. This means that the vehicle practically turns itself, thus increasing driving safety and comfort.

The **Driving dynamics control systems** support the driver in all difficult driving situations. The ABS prevents the wheels from being blocked, ensuring the car can be steered even during emergency braking. The anti-skid system Dynamic Stability Control (DSC) counteracts loss of grip in the wheels, automatically braking individual wheels.

The optional **Variable sport steering**<sup>1,2</sup> with Servotronic creates a direct and agile steering response and ensures less physical effort is required to turn the wheel. It reacts to the angle of the steering wheel with varying steering ratios. This improves handling when driving more dynamically and reduces the effort needed to steer when parking and turning.

The **adaptive suspension**<sup>1, 2</sup> with a lowering of ten millimetres combines driving dynamics and ride comfort with a high degree of safety. The driver has the option of preselecting the damper characteristics via the Driving Experience Control. Along with the standard COMFORT setting, SPORT mode is also available.

**M Sport suspension**<sup>1, 2</sup> – which includes a chassis which is lowered by 10 millimetres – is characterised by an athletic suspension design. In addition to shorter bearing springs, it also encompasses tighter damper settings.

The data for fuel consumption,  $\mathrm{CO}_2$  emissions and energy consumption are determined in accordance with the measurements processes as defined by European Regulation (EU) 2007/715 in the applicable version. Data refer to a vehicle with base-level equipment in Germany, and the ranges account for differences according to the selected wheel and tyre size and the optional equipment and may change during the configuration process. Figures have been determined on the basis of the new WLTP test cycle and have been converted

back into NEDC figures for comparability. [For these vehicles, values other than those specified here may apply for the assessment of taxes and other vehicle-related charges that are (also) based on CO. emissionsl.

Further information on fuel consumption and  ${\rm CO_2}$  emissions can be found in technical data or consult your local BMW partner.

## DRIVER ASSISTANCE.

# **BMW Personal CoPilot**

By your side, when you decide.



The safety package **Driving Assistant**<sup>1,2,5</sup> includes camera-based assistance systems, such as Lane Departure Warning, Approach control warning, High-beam assistant and Speed Limit Info. The Approach control warning and Person warning with light city braking function warns of collisions at speeds between 10 and 60 km/h, while the Lane Departure Warning causes the steering wheel to vibrate as a warning when the lane is unintentionally changed at 70 km/h or over.

Speed Limit Info including No-overtaking indicator<sup>1,3</sup> detects current speed limits and no-overtaking zones and shows them on the Info Display in the instrument cluster and on the BMW Head-Up Display<sup>1, 6</sup>.

The Lane Departure Warning<sup>1,3</sup> detects lane markings and alerts the driver before an unintentional lane change at speeds above around 70 km/h by means of vibrations in the steering wheel. If the indicator is activated, meaning that a change of lane is intended, no warning is given.

The Driving Assistant Plus<sup>1, 2, 4, 5</sup> equipment provides a clear improvement in safety and comfort. It includes the Approach control and Person warning with light city braking function, Lane Departure Warning, High-beam assistant, Speed Limit Info, Camera-based cruise control with Stop&Go function as well as Traffic jam assistant.

The full-colour **BMW Head-Up Display**<sup>1,5,6</sup> projects all relevant driving information onto a panel in the driver's field of vision, which means they can remain focused on the road. Current speed, directions from the navigation system, Speed Limit Info incl. no-overtaking indicator and telephone and entertainment lists, among other things are displayed.

The **Parking assistant**<sup>1,5</sup> makes parallel parking easier. The system works by measuring potential spaces while driving past them at a low speed. When a suitable space has been found, the Parking Assistant takes over steering, while you are responsible for selecting the correct gear, as well as pressing the accelerator and brake.

# SAFETY.

■ Standard equipment □ Optional equipment

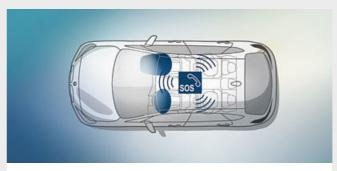
Innovation and Technology 20 I 21



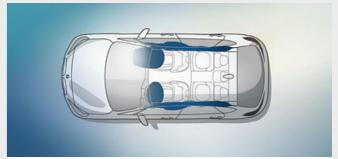
☐ The **Adaptive LED headlights** include low-beam and highbeam headlights and turn indicators with full LED technology. The equipment also features BMW Selective Beam, cornering lights, daytime running lights and Adaptive headlights with variable light control for excellent illumination of the road ahead and better visibility in the dark.



■ Dynamic Stability Control (DSC) continuously assesses the vehicle's movements using various sensors and stabilises the car with engine and braking regulation when unstable driving conditions are detected. Auxiliary functions include braking readiness, brake drying by the braking system in wet conditions and the Hill-Start assistant.




☐ The Intelligent Emergency Call automatically establishes a connection with the nearest rescue coordination centre through the BMW call centre whenever needed - without the use of a mobile phone. It transmits information regarding the vehicle's current location and the severity of the accident. The Intelligent Emergency Call can also be triggered manually in case other road users require help, for example.



■ The **head airbags** for the first and second seat row complete the vehicle's airbag equipment. With a protective sail that deflects flying shards, they create a highly effective head protection system for the window area that also protects the rear passengers in the event of a side collision.



☐ **Traffic jam assistant**<sup>4,5</sup> relieves you in monotonous traffic situations on the motorway: At speeds of up to 60 km/h, the system lets the car simply "glide along" with the other cars in dense traffic, making traffic jams less stressful. It automatically maintains the distance from the vehicle ahead and regulates the car's speed down to a standstill - as well as providing steering support.



☐ Approach control warning with light city braking function<sup>1, 3</sup> warns of potentially critical situations to help prevent accidents. If there is a risk of collision with a vehicle moving or standing ahead, it provides a two-stage warning and, if necessary, pre-conditions the brakes for increased responsiveness. In case of an emergency, the system initiates braking, ensuring that the collision speed is significantly reduced.

<sup>&</sup>lt;sup>1</sup> Available as optional equipment. <sup>2</sup> Function may be limited in darkness, fog or bright glare. Part of the Driving Assistant and Driving Assistant Plus packages.
 Not available for 216i.

Only available in conjunction with additional equipment.
 The information in the BMW Head-Up Display is not fully visible when viewed through polarised sunglasses. The exact content shown will depend on the equipment options chosen. Further optional equipment is required for content to be displayed.

## CONNECTIVITY AND INFOTAINMENT.

### **BMW Connected Drive** Connected to be free.

#### CONNECTED

FOR OVER 40 YEARS.

Focused on the future – from the very beginning. By the 1970s, BMW had already made headway in connected mobility. Another milestone of the digital future was surpassed in 1999: vehicles with built-in SIM cards. Then came the first online functionality, Google Services and innovative display systems such as the BMW Head-Up Display. Throughout this process, the desires of the customer have always taken centre stage. In a first for a premium automobile manufacturer. BMW makes it possible to book and pay for services flexibly via the BMW ConnectedDrive Store, in the vehicle or on a computer at home. And with the introduction of BMW Connected and the Open Mobility Cloud, BMW is taking the next steps into the future of mobility.

## MORE THAN 20 SERVICES AND APPS IN THE BMW CONNECTED DRIVE STORE.

ConnectedDrive Services open the gate to the digital world of BMW. Use vehicle apps such as news, weather, office or online search on the go and be well informed at all times. ConnectedDrive Services form the basis to order further digital services such as Concierge Services or Online Entertainment from the ConnectedDrive Store - always, everywhere, simply and flexibly.

#### IN TOUCH 24/7 WITH BMW CONNECTED.

Are the doors of my car really locked, when should I leave my office to arrive in time for dinner at the fancy Italian restaurant and how will I find my way there? As your personal mobility assistant, the BMW Connected App can easily help you with all these questions. It connects you directly with your car, giving you access before and during your trip to numerous functions, which make every drive simpler and more comfortable.



#### **CONCIERGE SERVICE**

Will it be sunny tomorrow in Rome? When is my flight and where is the best restaurant in the city? Concierge Services<sup>1, 3</sup> are there to help when you are travelling and can support you with any request at the touch of a button individual, personal and fast. Wherever you are, whatever you need. The term is three years.

## TIME-TO-LEAVE NOTIFICATION

BMW Connected<sup>1, 3</sup> will inform you of the calculated departure<sup>2</sup> time via a compatible smartphone or smart watch to ensure you arrive at your next destination on time. The system calculates the suggested departure time based on real-time traffic data.

#### APPLE CAR PLAY® PREPARATION

Preparation<sup>1,4,8</sup> for Apple CarPlay® supports the convenient and wireless use of selected iPhone® functions in the vehicle. This allows smartphone content and functions such as music, iMessages/text messages, telephony, Siri, navigation and selected third-party apps to be displayed and operated via the vehicle's user interface and via Voice control.

# IN THE BMW 2 SERIES ACTIVE TOURER AND **GRAN TOURER.**

# **COMFORT AND FUNCTIONALITY.**



The Comfort access system<sup>3</sup> allows passengers to enter the car via the front doors and to open the tailgate without having to actively use the key. The key must simply be nearby, in the driver's trouser pocket for example. To unlock the doors, it is only necessary to touch the handles or the tailgate button.

Thanks to the versatile adjustment options for the rear seats, the rear and luggage compartment can be used even more flexibly. The backrests can be folded down in a 40:20:40 ratio, or they can be positioned at either of six angles. The seats can be moved individually by 130 millimetres<sup>3, 6, 7</sup> in a 60:40 ratio.

The **third row of seats**<sup>3, 5</sup>, with two individually foldable and forward-facing seats, offer room for two additional passengers. To ensure good access, the second row of seats can be folded forwards with the Easy-Entry function.

The Storage compartment package offers additional storage options in the interior and luggage compartment. Among other things, it includes a centre armrest for the rear seat with two cupholders, and nets on the front-seat backrests. A double USB port in the rear centre console and a 12V socket in the luggage compartment offer additional connection options for electrical devices.

The **Electronic parking brake** is conveniently activated via a button. Thanks to this space-saving button, the centre console has more room available for other things.

The Sun protection glazing for the rear window<sup>3</sup> and tinted rear side windows prevent the interior from heating up when exposed to direct sunlight. The darker glazing behind the B-pillars absorbs more sunlight. The tinted glazing does not hinder outward visibility, but it does protect the rear seats against prying eyes.

The **Luggage-compartment separating net**<sup>3</sup> can be attached behind the rear seats to prevent objects falling forwards into the passenger area (during hard braking, for example). When the rear seats are folded down, it can also be attached behind the front seats.

The **electric seat adjustment**<sup>3</sup> makes it particularly convenient and easy to adjust the driver and front passenger seats. The **memory function** enables drivers to save and retrieve their desired settings for the driver's seat and exterior mirrors at the push of a button.

<sup>&</sup>lt;sup>2</sup> iPhone and Apple Watch are not part of BMW Connected.

<sup>&</sup>lt;sup>4</sup> Apple CarPlay® compatibility and supported functions depend on the model year and the software installed on the iPhone®. When the Apple CarPlay® preparation is in use, selected vehicle data is transferred to the phone. The mobile phone manufacturer is responsible for any further processing of the data.

Some Connected Drive Sevices may differ between countries. Please consult your local BMW partner for more information.

Only available for BMW 2 Series Gran Tourer.
 Standard for BMW 2 Series Gran Tourer.

Not available for 225xe iPerformance.

<sup>&</sup>lt;sup>8</sup> Only available in conjunction with a navigation system.

Discover more with the new BMW catalogue app. Now available for your smartphone and tablet.







■ The interior trim finishers in Oxide Silver dark matt with accent in Black high-gloss add to the modern aesthetic appeal of the cockpit, which is clearly directed towards the driver.



■ The standard seats in Cloth 'Grid' Anthracite combine a modern look with high seating comfort on every trip.

#### Selected base model equipment features:

- 16" light alloy wheels V-spoke style 471<sup>1,2</sup>
- Halogen headlights
- Sport leather steering wheel³
- Air conditioning<sup>4</sup>
- Radio media with 6.5" LCD colour display and USB port
- Driving Experience Control incl. ECO PRO ☐ Seat adjustment for rear seats<sup>5, 6</sup>
- Seat backrest with 40:20:40 division
- Storage compartment package



LUXURY LINE.

■ Standard equipment □ Optional equipment

Equipment 24 | 25







■ The interior is dominated by modern aesthetics, which at the same time expresses the sophisticated character of the Luxury Line: The standard seats are covered with leather Dakota Mocha with perforations and raise comfort to a new level. They harmonise perfectly with the interior trim finishers in fine-wood trim 'Fineline' Stream and accent in Pearl Chrome for an unmistakably high-quality ambience.



■ Sporty and elegant at the same time: The sport leather steering wheel with multifunction buttons integrates control elements into the horizontal steering wheel spokes for ideal accessibility.



■ 17" light alloy wheels Multispoke style 547, wheel size 7.5J x 17 with 205/55 R17 tyres.

#### Luxury Line exterior equipment:

- BMW kidney grille with twelve exclusively designed vertical slats with front sides in Chrome high-gloss
- Front bumper with specific design elements in Chrome high-gloss
- 17" light alloy wheels Multi-spoke style 547, other wheels available
- Side window surrounds and window recess finisher in
- Aluminium anodised, mirror base and mirror foot in Black matt
- Rear bumper with specific design elements in Chrome high-gloss

#### Luxury Line interior equipment:

- Door sill finishers in aluminium, front, with "BMW" lettering
- Seats in Leather 'Dakota' Black with exclusive perforations, other upholsteries available
- Sport leather steering wheel inkl. multifunction buttons
- Car key with Chrome detailing
- Interior trim finishers in Fine-wood trim 'Fineline' Stream with accent in Pearl Chrome, alternatively Interior trim finishers in 'Fineline' Shore with accent in Pearl Chrome, other trims available
- Exclusive LED optical fibre in the door trim
- Dashboard and centre console with contrast stitching (to match upholstery colour)

 $<sup>^1</sup>$  Not available for 225xe iPerformance Active Tourer.  $^2$  Not available for 220i, 218d, 218d xDrive, 220d and 220d xDrive Gran Tourer.  $^3$  Leather steering wheel standard for 216i, 218i, 216d, 218d and 218d xDrive.

Automatic air conditioning standard for 225xe iPerformance.

Standard for BMW 2 Series Gran Tourer.
 Not available for 225xe iPerformance.

# SPORT LINE.

Discover more with the new BMW catalogue app. Now available for your smartphone and tablet.

■ Standard equipment □ Optional equipment





☐ The sport leather steering wheel with multifunction buttons sets a sign in the interior that is just as sporty as the interior trim finishers in Aluminium, finely brushed lengthwise with accent in Pearl Chrome.

### Sport Line exterior equipment:

- BMW kidney grille with vertical slats, with front sides in Black high-gloss
- Front bumper with specific design elements in Black high-gloss
- 17" light alloy wheels Double-spoke style 549; other wheels available

  Mirror caps in body colour, alternatively in Black
- Rear bumper with specific design elements in Black high-gloss

### Sport Line interior equipment:

- Door sill finishers in aluminium, front, with "BMW" lettering
- Sport seats for driver and front passenger in Cloth/Sensatec combination Anthracite/accent Grey or accent Orange; other upholsteries available

- Sport leather steering wheel incl. multifunction
   Car key with Chrome detailing
   Interior trim finishers in Black high-gloss with accent in Pearl Chrome; other trims available
- Exclusive LED optical fibre in the door trims
- Dashboard and centre console with contrast stitching (to match upholstery colour)





■ Pure athletics on all seats: The sport seats in Cloth/Sensatec combination in Anthracite with orange accent provide a stable hold even in dynamic curves.



■ 17" light alloy wheels Double-spoke style 549, with runflat tyres, wheel size 7.5J x 17 with 205/55 R17 tyres. Discover more with the new BMW catalogue app. Now available for your smartphone and tablet.





■ The M leather steering wheel with multifunction buttons and interior trim finishers in Aluminium Hexagon with accent in Pearl Chrome combine sporty functionality with dynamic ambience.

### M Sport package exterior equipment:

- M Aerodynamics package with front apron, side skirts and rear apron with diffuser insert in Dark Shadow metallic
- BMW kidney grille with vertical slats, with front sides in Black high-gloss
- LED fog lights¹
- 17" M light alloy wheels Double-spoke style 483 M,
- ☐ alternatively 18" M light alloy wheels Double-spoke style 486 M
- M Sport suspension<sup>1</sup>, lowered, alternatively Standard running gear
- BMW Individual high-gloss Shadow Line, alternatively Chrome Line Exterior
- M designation on the sides
- ☐ Exclusive paintwork in Estoril Blue metallic, other paintworks available

#### M Sport package interior equipment:

- M door sill finishers front and M driver footrest
- Sports seats for driver and front passenger in Cloth 'Micro Hexagon'/Alcantara Anthracite<sup>1</sup>; other upholsteries available
- M leather steering wheel with multifunction buttons
- BMW Individual headliner anthracite
- Dashboard and centre console with contrast stitching
- Interior trim finishers in Aluminium Hexagon with accent in Pearl Chrome; other trims available
- Shortened gear lever with M designation<sup>2</sup>
- Exclusive LED optical fibre in the door trim
- Car key with exclusive M designation



■ Standard equipment □ Optional equipment





☐ Black Dakota leather sport seats with perforation and blue accents create a pure race track atmosphere



 $\blacksquare$  17" M light alloy wheels Double-spoke style 483 M, 7.5J x 17, 205/55 R17 tyres.



 $\hfill\square$  18" M light alloy wheels Double-spoke style 486 M, with runflat tyres, wheel size 8J x 18 with 225/45 R18 tyres.

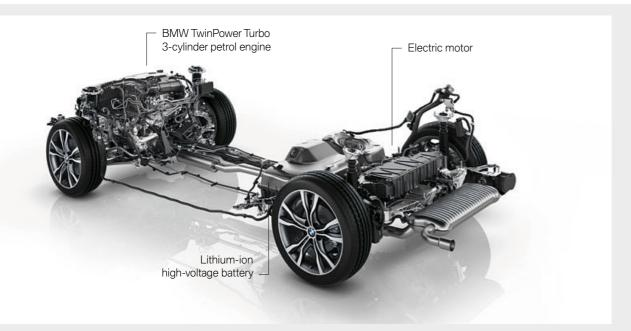
# **BMW iPERFORMANCE.**

# The BMW 225xe Active Tourer Plug-in Hybrid.

The BMW 225xe iPerformance Active Tourer combines as a plug-in hybrid a BMW TwinPower Turbo 3-cylinder petrol engine with 100 kW (136 hp) and a 65 kW (88 hp) electric motor, resulting in a system output of 165 kW (224 hp). The standard electric xDrive automatically provides excellent traction and dependable directional stability. Intelligent energy management coordinates the interaction of all BMW drive components. Depending on the selected drive mode and the battery's charging status, the electric motor can power the vehicle by itself or support the internal combustion engine. During coasting and braking, the motor even transforms kinetic energy into electric energy, which is stored in the lithiumion high-voltage battery for use by the electric drive system. Running purely on electricity, the vehicle has a range of up to 41 km and a maximum speed of 125 km/h. Its combined fuel consumption is  $[2.3-2.5 \ l/100 \ km \ with CO_2 \ emissions of [52-57 \ g/km. The vehicle can be recharged at home using any domestic power socket or even more conveniently with a BMW i Wallbox. When on the move, the BMW can be recharged at public charging stations.$ 









The port for external charging of the high-voltage battery is located behind a flap on the vehicle's front side panel on the left. The charging port is protected from the elements by a special seal. The LED light ring around the port indicates the vehicle's current charge status.



BMW eDrive technology combines the best of both worlds in a BMW iPerformance model: purely electric, locally emission-free driving (e.g. in urban areas), along with a dynamic driving performance and a great possible range. Intelligent energy management controls interactions between the electric motor and the combustion engine, deploying both with impressive efficiency.

Discover more with the new BMW catalogue app. Now available for your smartphone and tablet.



☐ When open, the Panorama glass roof provides a great deal of fresh air. Closed, it creates a bright, light-flooded atmosphere in the interior. It opens and closes completely automatically at the push of a button, or via the remote control, and is equipped with slide and lift functions, a roller sunblind and wind deflector.



☐ The Adaptive LED headlights include low-beam and high-beam headlights and turn indicators with full LED technology. The equipment also features BMW Selective Beam, cornering lights, daytime running lights and Adaptive headlights with variable light control for excellent illumination of the road ahead and better visibility in the dark.



☐ LED fog lights<sup>8</sup> increase short-range visibility in fog or precipitation, improving safety. The colour of the light they emit is remarkably similar to daylight. They also consume little energy and have a very long lifespan. The fog lights give the front of the car a high-tech, modern appearance.



☐ The Roof rails in Aluminium satinated provide the base for a multifunctional BMW roof rack unit.

☐ The Chrome Line Exterior features attractive accents with elements in highly polished aluminium and contrasts in black matt.




☐ The Comfort access system allows passengers to enter the car via the front doors and to open the tailgate without having to actively use the key. The key must simply be nearby, in the driver's trouser pocket for example. To unlock the doors, it is only necessary to touch the handles or the





- ☐ The third row of seats¹, with two individually foldable and forwardfacing seats, offer room for two additional passengers.
- The rear seat bench has three full seats. The backrests can be folded in a 40:20:40 ratio.



☐ The 8-speed Steptronic Sport transmission² offers incredibly sporty gear changes. Whether automatic or manual using gearshift paddles or gear lever.



- ☐ Thanks to its tightly spaced gear ratios and fast engine speed transitions, the 8-speed Steptronic transmission<sup>3,4</sup> ensures greater driving comfort, smoother gearshifts and low fuel consumption.
- ☐ The 7-speed Steptronic transmission<sup>5,6</sup> with double clutch technology offers particularly smooth gearshifts and outstanding driving comfort, all with low fuel consumption.



■ The Storage compartment package offers a multitude of additional storage options in the interior and luggage compartment.

 $\hfill\square$  The Luggage-compartment separating net behind the second row of seats prevents objects from falling forwards into the passenger area.



☐ Remote backrest unlocking for the rear seats<sup>7</sup> allows the rear seat backrests to be unlocked and folded down conveniently via a button in the luggage compartment.

☐ Options for using the luggage compartment are particularly flexible thanks to the numerous ways in which the rear seats can be adjusted<sup>7</sup> and the dividable rear seat backrest.

Only available for BMW 2 Series Gran Tourer.
 Only available for 218d, 218d xDrive, 220d, 220d xDrive..

 $<sup>^{\</sup>scriptscriptstyle 3}$  Not available for 216i, 218i, 220i and 216d.

 $<sup>^{\</sup>rm 5}$  Only available for 216d and 218i Gran Tourer and Active Tourer.  $^{\rm 6}$  Standard for 220i Gran Tourer and Active Tourer.

Standard for BMW 2 Series Gran Tourer.
 Not available for 225xe iPerformance.

# **EQUIPMENT HIGHLIGHTS.**

Discover more with the new BMW catalogue app. Now available for your smartphone and tablet.



☐ The full-colour BMW Head-Up Display<sup>1,8</sup> projects all relevant driving information onto a panel in the driver's field of vision, which means they can remain focused on the road. Current speed, directions from the navigation system, Speed Limit Info incl. no-overtaking indicator and telephone and entertainment lists, among other things are displayed.



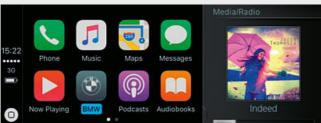
☐ The Automatic air conditioning with two-zone control<sup>2</sup> and automatic temperature control features separate controls for the driver and front passenger. It also includes Automatic Air Recirculation (AAR), a Microactivated carbon particulate filter, a fogging and solar sensor, as well as rear air vents.



☐ The Harman Kardon 7.1 Surround Sound system, with twelve speakers optimally designed to suit the interior's sound characteristics, guarantees an exceptional music experience. Tweeters and subwoofers delivera brilliant, powerful range of sound. Elegant aluminium loudspeaker fronts feature "Harman/Kardon" lettering for a high-class look.



☐ Telephony with wireless charging<sup>4</sup> includes a wireless charging dock and an additional USB port. A roof aerial connection improves mobile reception. Two mobile telephones and an audio player can be connected simultaneously via Bluetooth. Also included are: Bluetooth Office and the technical capacity for a WiFi hotspot.




☐ Preparation<sup>5,8</sup> for Apple CarPlay® supports the convenient and wireless use of selected iPhone® functions in the vehicle. This allows smartphone content and functions such as music, iMessages/text messages, telephony, Siri, navigation and selected third-party apps to be displayed and operated via the vehicle's user interface and via Voice control.





☐ Navigation Plus³ features a BMW Head-Up Display<sup>1</sup>, an iDrive Touch Controller, a built-in 8.8" touch display and an instrument cluster with high-resolution 5.7" TFT display. The system is operated intuitively using either the iDrive Touch Controller, the direct menu control buttons and six or eight functional bookmarks, voice control or the touchscreen with interactive tiles.



☐ The Rear view camera® enables improved orientation when reversing at speeds below 15 km/h, for example when parking. It shows the area behind the car on the Control Display. Interactive track lines for measuring distance and turning circles assist you when manoeuvring. Obstacles are marked in colour.



☐ The equipment includes a built-in WiFi hotspot<sup>6</sup> using the LTE standard, which allows for a paid Internet connection. The vehicle is connected via the built-in SIM card with a fee-based hotspot plan from a service provider.



☐ The Driving Assistant Plus<sup>7,8</sup> equipment provides a clear improvement in safety and comfort, It includes the Approach control and Person warning with light city braking function, Lane Departure Warning, High-beam assistant, Speed Limit Info, Camera-based cruise control with Stop&Go function as well as Traffic jam assistant.



☐ The Parking Assistant<sup>8</sup> makes parallel parking easier. The system works by measuring potential spaces while driving past them at a low speed. When a suitable space has been found, the Parking Assistant takes over steering, while you are responsible for selecting the correct gear, as well as pressing the accelerator and brake.

<sup>&</sup>lt;sup>1</sup> The information in the BMW Head-Up Display is not fully visible when viewed through polarised sunglasses. The exact content shown will depend on the equipment options chosen. Further optional equipment is required for content to be displayed. <sup>2</sup> Standard for 225xe iPerformance.

<sup>-</sup> Stationard to It 2008 Feet formation.
3 As part of BMW Connected Drive, in selected European countries, the system automatically updates maps for three years up to four times per year without incurring licensing fees.

<sup>&</sup>lt;sup>4</sup> Supports inductive charging for QI-compatible mobile phones. Special charging cases are available from Original BMW Accessories for selected smartphones that do not support the QI standard for inductive charging. The WiFi hotspot fulfils all in-vehicle requirements for use of the internet with the maximum LTE standard. Usage is subject to cost. Some ConnectedDrive Services may differ between countries. Please consult your local BMW partner for more information.

<sup>&</sup>lt;sup>5</sup> Apple CarPlay® compatibility and supported functions depend on the model year and the software installed on the iPhone®. When the Apple CarPlay® preparation is in use, selected vehicle data is transferred to the phone. The mobile phone manufacturer is responsible for any further processing of the data.

 $<sup>^{\</sup>rm 6}$  The WiFi hotspot enables in-vehicle use of the internet with the maximum LTE standard. Use is subject to cost.

Function may be limited in darkness, fog or bright glare
 Only available in conjunction with additional equipment


Discover more with the new BMW catalogue app. Now available for your smartphone and tablet.

■ Non-metallic 300 Alpine White¹

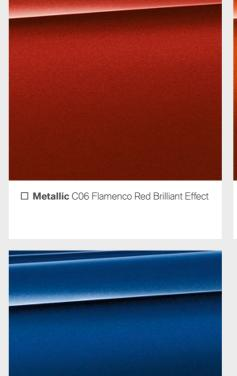
■ Standard equipment □ Optional equipment

#### M SPORT PACKAGE















<sup>[</sup>Colour samples] These colour samples are intended as an initial guide to the colours and materials available for your BMW. However, experience has shown that printed versions of paint, upholstery and interior trim colours cannot in all cases faithfully reproduce the

Available as standard for the M Sport package.
 Optionally available for the M Sport package.
 Exclusively available for the M Sport package.

■ Standard equipment □ Optional equipment

Discover more with the new BMW catalogue app. Now available for your smartphone and tablet.

**CLOTH-SENSATEC** CLOTH **INTERIOR TRIM** Available with COMBINATION Available with Available with 4FS Oxide Silver dark matt, highlight trim finisher Black Grid cloth EGAT Anthracite<sup>1</sup> ■ Sport Line Cloth/Sensatec combination KFIX Anthracite, accent Orange high-gloss. 4LZ Fine-wood trim Fineline Tide, accent in Pearl Chrome □ Base Cloth/Sensatec ■ Luxury Line Race cloth □Base combination KFL1 Anthracite, accent Grey<sup>2</sup> ERL1 Anthracite, ■ Sport Line Grey accent<sup>2</sup> 4LR Fine-wood trim ■ Luxury Line
□ Sport Line
□ M Sport package Fineline Stream, highlight trim finishers Pearl Chrome CLOTH-ALCANTARA COMBINATION **LEATHER** Available with Available with 4LS Aluminium, finely brushed ■ M Sport package Micro Hexagon cloth-Alcantara □ Base Leather Dakota □Base ■ Luxury Line
□ Sport Line lengthwise, highlight trim finishers Pearl Chrome combination HMAT Anthracite, ■ M Sport package Blue accent **Leather Dakota** PDMY with 4LU Black high-■ Luxury Line gloss, highlight trim finisher Pearl ☐ Sport Line ☐ M Sport package Sport Line
M Sport package Chrome SENSATEC Available with ☐ M Sport package □Base Leather Dakota ■ M Sport package 4WF Aluminium Sensatec Hexagon, Pearl-Gloss Chrome accent line ■ Luxury Line
■ Sport Line perforations, Blue Sensatec KCCX Oyster  $\square$  Base ■ Luxury Line Leather Dakota PDOA Oyster, with perforations, Grey highlight ■ Luxury Line ☐ Sport Line
☐ M Sport package BMW INDIVIDUAL HEADLINER Available with ■ Luxury Line Leather Dakota □Base BMW Individual □ Luxury Line
□ Sport Line
■ M Sport package ☐ Sport Line
☐ M Sport package PDSW with Black headliner 775 Anthracite perforations, Grey accent

 $<sup>^{\</sup>rm 1}$  Only available in conjunction with standard seats.  $^{\rm 2}$  Only available in conjunction with sports seats.



☐ 18" light alloy wheels Star-spoke style 512 with run-flat tyres, 8J x 18 with 225/45 R18 tyres.



■ 16" light alloy wheels V-spoke style 4711,2 in Reflex Silver, wheel size 7J x 16, with 205/60 R16



☐ 16" light alloy wheels Double-spoke style 473<sup>1,2</sup> Reflex Silver, wheel size 7J x 16 with 205/60 R16 tyres.



☐ 16" light alloy wheels turbine styling 4721,2, BMW EfficientDynamics, Orbit Grey, gloss-lathed, wheel size 7J x 16, 205/60 R16 tyres.



☐ 17" light alloy wheels Double-spoke style 385 Reflex Silver, wheel size 7.5J x 17 with 205/55 R17 tyres.



☐ 17" light alloy wheels V-spoke style 4793 in Reflex Silver, wheel size 7.5J x 17 with 205/55 R17 tyres.



☐ 17" light alloy wheels Multispoke style 546, wheel size 7.5J x 17 with 205/55 R17 tyres.



☐ 18" light alloy wheels Y-spoke style 484 with runflat tyres, Ferric Grey, gloss-lathed, wheel size 8J x 18, with 225/45 R18 tyres.


# **ORIGINAL BMW ACCESSORIES.**

■ Standard equipment □ Optional equipment ○ Accessories

Equipment 40 | 41



O This contemporary roof box in Black with titanium silver side trims has a 420-litre capacity and fits all BMW roof rack systems. It can be opened from both sides and features triple central locking on each side which makes it easy to load and provides anti-theft locking.



O 19" BMW M Performance light alloy wheels Double-spoke style 766 M in Bicolor black matt, bright turned. TPMS summer complete wheel set with run-flat tyres.



O The Head-Up Screen puts vehicle information and, in combination with a smartphone interface, navigation information into the driver's line of sight.



O The universal holder is adjustable in terms of size and it is snapped into position into the basic carrier of the Travel & Comfort System that is available separately. It provides a secure hold for a wide range of Apple and Samsung tablets from 7" to 11" with Travel & Comfort tablet safety case. It can be rotated through 360°, tilted and fixed in the desired position.



O The durable, anti-slip, waterresistant fitted mat with raised borders on all sides protects the luggage compartment from dirt and moisture.



O The perfectly fitted, all-weather floor mats with a raised border and elegant design protect the front footwell against moisture and dirt.



O The foldable Compact rear bike rack is light but sturdy and can carry up to 60 kg. It can be quickly and securely mounted on the tow ball and transport up to two bicycles or e-bikes. When folded up, it can be stored in the luggage compartment tray, safe from spray and protected in the event of a collision.

Not available for the 225xe iPerformance.
 Standard for 220i, 218d, 218d xDrive, 220d and 220d xDrive Gran Tourer.

BMW 2 SERIES ACTIVE TOURER.										
TECHNICAL DATA.	216i	218i	220i	216d	218d 218d xDrive	220d 220d xDrive	225xe iPerformance			

Weight								
Unladen EU (xDrive) <sup>1</sup>	kg	1425	1430 [1460]	[1480]	1495 [1505]	1520 [1555] (1595 [1615])	[1545] ([1615])	([1735])
Max. permissible (xDrive)	kg	1910	1935 [1945]	[1970]	1965 [1975]	2010 [2040] (2085 [2100])	[2045] ([2105])	([2180])
Permitted load (xDrive)	kg	525	525 [525]	[525]	525 [525]	525 [525] (525 [525])	[525] ([525])	([515])
Permitted trailer load, unbraked (xDrive) <sup>2</sup>	kg	695	695 [695]	[730]	705 [705]	725 [725] (750 [750])	[735] ([750])	=
Permitted trailer load, braked, max. 12% gradient/max. 8% gradient (xDrive) <sup>2</sup>	kg	1100/1100	1300/1300 [1300/1300]	[1500/1500]	1300/1300 [1300/1300]	1300/1300 [1300/1300] (1600/1600 [1600/1600])	[1500/1500] ([1600/1600])	-
Luggage compartment capacity	I	468–1510	468–1510	468–1510	468–1510	468–1510	468–1510	400-1350

BMW TwinPower Turbo engine											
Cylinders/valves		3/4	3/4	4/4	3/4	4/4	4/4	3/4			
Capacity	СС	1499	1499	1998	1496	1995	1995	1499			
Rated output/rated engine speed	kW (hp)/rpm	80 (109)/ 4300–6500	103 (140)/ 4500–6500	141 (192)/ 5000–6000	85 (116)/ 4000	110 (150)/ 4000	140 (190)/ 4000	100 (136)/ 4400–6000			
Max. torque/engine speed	Nm/rpm	190/ 1380–3800	220/ 1480–4200	280/ 1350–4600	270/ 1750–2250	350/ 1750–2500	400/ 1750–2500	220/ 1250–4300			

eDrive motor								
Max. output	kW (hp)	-	-	-	-	-	-	65 (88)
Max. torque	Nm	-	-	-	-	-	-	165

Lithium-ion high-voltage battery								
Battery type/net battery capacity	kWh	-	-	-	-	-	-	Li-lon/6.1
Electric range/Maximum total range, combined <sup>3</sup>	km	-	=	=	-	-	-	41-45/-
Charging time (0-80%) / (0-100%)	h	-	-	-	-	-	-	ca. 1:54 / ca. 2:30

Power transmission							
Drive configuration	Front-wheel	Front-wheel	Front-wheel	Front-wheel	Front-wheel/ All-wheel	Front-wheel/ All-wheel	Electric all-wheel drive
Standard transmission (xDrive)	6-speed manual	6-speed manual	7-speed Steptronic	6-speed manual	6-speed manual (6-speed manual)	Eight-speed Steptronic (Eight-speed Steptronic)	(6-speed Steptronic)

Performance								
Top speed (xDrive)	km/h	190	205 [205]	[229]	195 [194]	210 [210] (209 [209])	[224] ([222])	([202])
Top electric speed	km/h	-	=	-	-	=	-	[125]
Acceleration (xDrive) 0-100 km/h	S	11.3	9.3 [9.3]	[7.4]	11.1 [11.1]	9.0 [9.1] (8.8 [9.0])	[7.6] ([7.5])	([6.7])

Consumption <sup>4,5</sup> – all engines conform to the EU6 standard										
Urban (xDrive)	l/100 km	7.0	7.3 [7.1]	[6.8–6.9]	4.9 [4.6]	5.2 [5.2] (6.0 [5.3])	[5.0] ([5.3–5.4])	-		
Extra-urban (xDrive)	l/100 km	5.0	4.9 [5.0]	[5.3]	3.9 [4.1]	4.1 [4.1] (4.5 [4.4])	[4.1] ([4.3–4.4])	-		
Combined (xDrive)	l/100 km	5.8	5.8 [5.8]	[5.8]	4.3 [4.3]	4.5 [4.5] (5.1 [4.7])	[4.4] ([4.7])	([2.3–2.5])		
Consumption range, combined	kWh/100 km	-	-	-	-	-	-	[13.4–13.7]		
Exhaust emissions standard (type-ce	ertified)	EU6d-temp	EU6d-temp	EU6d-temp	EU6d-temp	EU6d-temp	EU6d-temp	EU6d-temp		
CO <sub>2</sub> emissions, combined (xDrive)	g/km	132	132 [132]	[133]	112 [113]	119 [119] (133 [124])	[117] ([124])	([52–57])		
Tank capacity, approx.	1	51	51	51	51	51	51	36		

	Wheels/tyres							
ĺ	Tyre dimensions	205/60 R 16 V	205/55 R 17 V					
	Wheel dimensions	7 J x 16	7.5 J x 17					
	Material	Light alloy						

216i 220i 218d xDrive 220d xDrive	BMW 2	SERIES GRAI	N TOURER.		
	216i	218i	220i	216d	220d 220d xDrive

Weight						
Unladen EU (xDrive) <sup>1</sup> kç	1485	1490 [1515]	[1560]	1555 [1575]	1595 [1615] (1665 [1685])	[1630] ([1690])
Max. permissible (xDrive) kg	2055	2060 [2090]	[2140]	2130 [2155]	2170 [2205] (2245 [2265])	[2220] ([2280])
Permitted load (xDrive) kg	630	630 [630]	[630]	630 [630]	630 [630] (630 [630])	[630] ([630])
Permitted trailer load, unbraked (xDrive) <sup>2</sup> kg	730	735 [735]	[750]	750 [750]	750 [750] (750 [750])	[750] ([750])
Permitted trailer load, braked, max. 12% gradient/max. 8% gradient kg (xDrive)²	1100/1100	1500/1500 [1500/1500]	[1500/1500]	1500/1500 [1500/1500]	1500/1500 [1500/1500] (1600/1600 [1600/1600])	[1500/1500] ([1600/1600])
Luggage compartment capacity	645–1905	645–1905	645–1905	645–1905	645–1905	645–1905

BMW TwinPower Turbo engine							
Cylinders/valves		3/4	3/4	4/4	3/4	4/4	4/4
Capacity	CC	1499	1499	1998	1496	1995	1995
Rated output/rated engine speed	kW (hp)/rpm	80 (109)/ 4300–6500	103 (140)/ 4500–6500	141 (192)/ 5000–6000	85 (116)/ 4000	110 (150)/ 4000	140 (190)/ 4000
Max. torque/engine speed	Nm/rpm	190/1380–3800	220/1480-4200	280/1350-4600	270/1750-2250	350/1750-2500	400/1750–2500

Power transmission							
Drive configuration	Front-wheel	Front-wheel	Front-wheel	Front-wheel	Front-wheel/ All-wheel	Front-wheel/ All-wheel	
Standard transmission (xDrive)	6-speed manual	6-speed manual	7-speed Steptronic	6-speed manual	6-speed manual (6-speed manual)	Eight-speed Steptronic (Eight-speed Steptronic)	

Performance							
Top speed (xDrive)	km/h	188	205 [205]	[222]	192 [192]	207 [207] (205 [205])	[220] ([218])
Acceleration (xDrive) 0-100 km/h	S	11.7	9.5 [9.6]	[7.6]	11.5 [11.5]	9.4 [9.4] (9.1 [9.4])	[8.0] ([7.8])

Consumption <sup>4,5</sup> – all engines conform to the EU6 standard							
Urban 5-seater / 7-seater (xDrive)	l/100 km	7.1 / 7.4	7.3 [7.2] / 7.3 [7.2]	[7.2] / [7.2]	4.9 [4.7] / 4.9 [4.7]	5.3 [5.2] (5.9 [5.4]) / 5.3 [5.3] (5.9 [5.4])	[5.1] ([5.4]) / [5.1] ([5.4])
Extra-urban 5-seater / 7-seater (xDrive)	l/100 km	5.1 / 5.3	5.0 [5.2] / 5.2 [5.3]	[5.5] / [5.5]	4.1 [4.3] / 4.1 [4.3]	4.2 [4.2] (4.8 [4.5]) / 4.2 [4.4] (4.8–4.9 [4.5])	[4.3] ([4.6]) / [4.3] ([4.6])
Combined 5-seater / 7-seater (xDrive)	l/100 km	5.9 / 6.1	5.9 [6.0] / 6.0 [6.0]	[6.1] / [6.1]	4.4 [4.4] / 4.4 [4.5]	4.6 [4.6] (5.2 [4.8]) / 4.6 [4.7] (5.2 [4.8])	[4.6] ([4.8]) / [4.6] ([4.9])
Exhaust emissions standard (type-certified)		EU6d-temp	EU6d-temp	EU6d-temp	EU6d-temp	EU6d-temp	EU6d-temp
CO <sub>2</sub> combined emissions 5-seater / 7-seater (xDrive)	g/km	134 / 139	134 [137] / 137 [137]	[139]/[139]	116 [117] / 116 [117]	120 [121] (137 [127]) / 121 [125] (137 [127])	[121] ([128]) / [122] ([129])
Tank capacity, approx.	I	51	51	51	51	51	51

Wheels/tyres						
Tyre dimensions	205/60 R 16 V	205/60 R 16 V	205/55 R 17 V	205/60 R 16 V	205/55 R 17 W	205/55 R 17 W
Wheel dimensions	7 J x 16	7 J x 16	7.5 J x 17	7 J x 16	7.5 J x 17	7.5 J x 17
Material	Light alloy					

¹ The EC unladen weight refers to a vehicle with standard equipment and does not include any optional extras. The unladen weight includes a 90% full tank and a driver weight of 75 kg. Optional equipment may affect the weight of the vehicle, the payload and the top speed if the selected equipment has an impact on the vehicle's aerodynamics.
² The actual total weight of the trailer must not exceed the maximum permitted trailer load, taking into account the maximum tow bar download.
³ Range depends on various factors, in particular: individual driving style, route characteristics, outside temperature, heating/air conditioning, pre-conditioning.
⁴ Performance data of petrol engines apply to vehicles using RON 98 fuel. Fuel consumption data apply to vehicles using reference fuels in accordance with EU Regulation 2007/715.
Unleaded RON 91 and higher with a maximum ethanol content of 10% (E10) may also be used. BMW recommends RON 95 super unleaded petrol.
⁵ The data for fuel consumption, CO₂ emissions and energy consumption are determined in accordance with the measurements processes as defined by European Regulation (EU) 2007/715 in the applicable version. Data refer to a vehicle with base-level equipment in Germany, and the ranges account for differences according to the selected wheel and tyre size and the optional equipment and may change during the configuration process. Figures have been determined on the basis of the new WLTP test cycle and have been converted back into NEDC figures for comparability. [For these vehicles, values other than those specified here may apply for the assessment of taxes and other vehicle-related charges that are (also) based on CO₂ emissions]
Figures in [] are for vehicles with Steptronic transmission.

#### BMW 220i ACTIVE TOURER WITH SPORT LINE:

BMW TwinPower Turbo 4-cylinder petrol engine, 141 kW (192 hp), 18" light alloy wheels in Star-spoke style 512, exterior colour in Sunset orange metallic, seats in Cloth/Sensatec combination Anthracite with orange accent, interior trim finishers in Aluminium, finely brushed lengthwise with highlight trim finishers in Pearl Chrome.

#### BMW 220d xDRIVE GRAN TOURER WITH M SPORT PACKAGE:

BMW TwinPower Turbo 4-cylinder diesel engine, 140 kW (190 hp), 18" M light alloy wheels in Double-spoke style 486 M, exterior colour Estoril Blue metallic, seats in leather Dakota Black with highlight in Blue, interior trim finishers in Aluminium Hexagon with highlight trim finishers in Pearl Chrome.

#### BMW 225xe iPERFORMANCE ACTIVE TOURER WITH SPORT LINE:

BMW TwinPower Turbo 3-cylinder petrol engine and electric motor with a system output of 165 kW (224 hp), 17" M light alloy wheels in Double-spoke style 549, exterior colour in Glacier Silver metallic, seats in leather Dakota Oyster with highlight in grey, interior trim finishers in Aluminium, finely brushed lengthwise with highlight trim finishers in Pearl Chrome.

The models illustrated in this brochure show the equipment and configuration options (standard and optional) for vehicles produced by BMW AG for the German market. Alterations in standard and optional equipment and the configurations available for the different models, as described in this brochure, may occur after 16/03/2018, the date when this brochure went to press, or according to the specific requirements of other markets. Your local BMW Partner is available to provide further details. Subject to change in design and equipment.

 $\circledcirc$  BMW AG, Munich, Germany. Not to be reproduced wholly or in part without prior written permission of BMW AG, Munich.

411 002 351 20 2 2018 BC. Printed in Germany 2018.